ISUZU D-Max 1.9 Ddi DC 4x4 L PWR A/W MT

Car Details			
Make	ISUZU	Model	D-Max
Туре	Pick-up	Year	2025
Transmission	Manual	Cylinders	V4
Fuel	Diesel	Code	ISDM7
Location	UAE - Dubai	Price	0

Technical Features				
Dimensions LxWxH	5265x1870x1805	Wheelbase (mm)	3125	
(mm)				
Displacement (cc)	1898	Transmission type	6-speed Manual	
Power (kW) @r/min	110@3600	Torque(nm) @r/min	350@1800-2600	
Ground Clearance (mm)	227	Payload (kg)	1140	
Tyre Size	255/65 R17	Fuel Tank Capacity (L)	76	

Interior Features			
Power-Assisted Steering (PAS) : Hydraulic	Air Conditioner :Manual		
Dashboard Illumination Control	Power Socket - Auxiliary 12V IP Mounted : 1		
Interior Courtesy Lamp	Illuminated Entry		
Remote-Controlled Central Locking	Remote Keyless Entry		
Child-Proof Rear Door Locks	Cigarette Lighter		
Lockable Glove Box	Utility Box on Glove Box		
Steering Column Adjustment : Tilt and Telescopic	Steering Wheel Trim : Urethane		
Steering Wheel Multi-Functional Controls : Audio Controls	Front Seat Configuration : Bucket Seats (x2)		
Rear Seat Configuration : 60:40-Split Bench Cushion	Seatbelt Reminder : Driver and Passenger		
Occupant Detection Sensor : Passenger	Driver and Passenger Airbags		
Speed-Sensitive Door Lock	ISOFIX Child-Seat Attachment with Top Tether		
Seat Trim : Cloth	Seat Adjustment : 6-Way Manual Driver		
A-Pillar Assist Grip, Driver & Passenger	Roof-Mounted Assist Grips : Passengers		
Floor Trim : Carpet with Heel Pad and Tibia Pad	Floor Tunnel Console with Integrated Cupholder		
Centre Console Storage Box with Lid	Rear Heater Duct		
Window Operation : Power Front and Rear with Driver One-Touch,	Rear Window : Fixed without Defogger		
Jam Protection and Timer			
Audio System : AM/FM Radio, Clock, BT, Audio Streaming and	USB Port (Music Playback & Device Link)		

Hands-Free Phone	
Speakers : 4	Antenna


Exterior Features		
Front Wheel Suspension : High Mounting	Rear Wheel Suspension : Leaf Spring Overslung	
Shock Absorbers : Twintube Gas Pressurised	Suspension : High-Ride	
Rear Differential Lock	Front Differential : Shift on the fly up to 100 km/hr	
Front / Rear Track (mm) : 1570 / 1570	Rear Overhang (mm) : 1250	
Ground Clearance (mm) : 227	Loadbox Length (mm) : 1495	
Loadbox Width (mm) : 1530	Loadbox Depth (mm) : 490	
Approach Angle (\hat{A}°) : 30	Departure Angle (\hat{A}°) : 24	
Breakover Angle (\hat{A}°) : 22.5	Wading Depth (mm) : 800	
Gross Axle Mass -Front (GA1) (kg) : 1450	Gross Axle Mass - Rear (GA2) (kg) : 1910	
Gross Vehicle Mass (GVM) (kg) : 3100	Gross Combined Mass (GCM) (kg) : 5000	
Tare Mass (kg) : 1900	Towing Capacity (kg) : Unbraked Trailer 750	
Towing Capacity / Rating (kg): Braked Trailer 2100	Towbar : Optional (2.1T)	
Exterior Mirror : Black, Power, Adjustment, Driver Side-Steps	Mudflaps : Front and Rear	
Standard, Black	0	
Anti-Theft Alarm System	Transponder Immobiliser System	
Selectable Door Unlock	Anti-Lock Braking System (ABS)	
Electronic Brake-Force Distribution (EBD)	Brake-Assist System (BAS)	
Electronic Stability Control (ESC) with Traction Control Standard	Hill-Start Assist (HSA)	
Hill-Descent Control (HDC)	Trailer Sway Control	
Brake-Override Accelerator (BOA)	Emergency Stop Signal	
Collapsible steering column	Warning triangle kit	
Headlamps : Halogen	Headlamps 'ON' Warning Buzzer	
Turn Indicator Lamp on Door	Rear Tail Lamps, Combination : Bulb	
High-Mounted Centre Stop Lamp	Follow-Me-Home Headlamps	





















Notes

All Pictures shown are for illustration purpose only Specifications may change without prior notice.

This vehicle available in Different colors

FALCONS